

WMPC Network Quarterly Review Report April – June 2019



FY 2019 YTD (10/1/2018 – 6/30/2019) Performance

Source: MiSACWIS Info View Reports, retrieved 8/6/2019

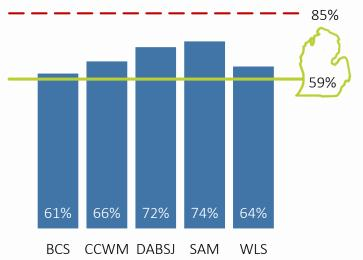
		Worker-Child	Worker-Parent	Parent-Child	Worker-Supervisor
Social Work	Benchmark	95%	85%	85%	95%
Contacts	WMPC Network Total	95%	65%	47%	99%
m	Bethany Christian Services	97%	61%	44%	99%
	Catholic Charities West Michigan	96%	66%	48%	99%
	D.A. Blodgett-St. Johns	94%	74%	37%	100%
	Samaritas	95%	68%	50%	98%
	Wellspring Lutheran Services	93%	58%	38%	98%
		Initial Medical	Yearly/Periodic Medical	Initial Dental	Yearly Dental
Medicals &	Benchmark	85%	95%	90%	95%
Dentals	WMPC Network Total	83%	84%	74%	83%
ť J _a	Bethany Christian Services	81%	85%	70%	87%
y	Catholic Charities West Michigan	91%	89%	83%	99%
	D.A. Blodgett-St. Johns	83%	89%	86%	90%
	Samaritas	77%	82%	72%	70%
	Wellspring Lutheran Services	84%	68%	64%	62%
		Initial Service Plans	Updated Se	ervice Plans	Plan Approvals
Service Plans	Benchmark	85%	85	5%	95%
وق	WMPC Network Total	84%	91	L%	89%
•	Bethany Christian Services	94%	93	3%	90%
	Catholic Charities West Michigan	82%	99%		97%
	D.A. Blodgett-St. Johns	90%	85	5%	84%
	Samaritas	81%	91	L%	94%
	Wellspring Lutheran Services	71%	83	3%	79%

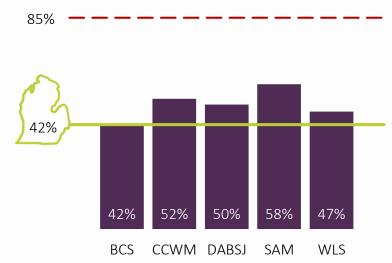
Worker - Parent Visits

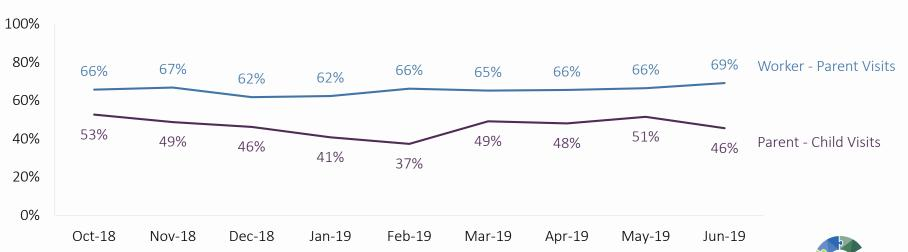
Parent - Child Visits

At least 85% of parents whose children have a permanency goal of reunification shall have face to face contact by the assigned caseworker in accordance with the guidelines in FOM.

No fewer than 85% of children with a goal of reunification shall have visitation with their parent(s) at least weekly for youth six years old or older and at least twice per week for youth 0-5 years old.







Source: MiSACWIS Social Work Contacts Timeliness Info View Report, retrieved August 6, 2019; MDHHS Children's Services Agency - MMR Scorecard statewide performance, April - June, 2019

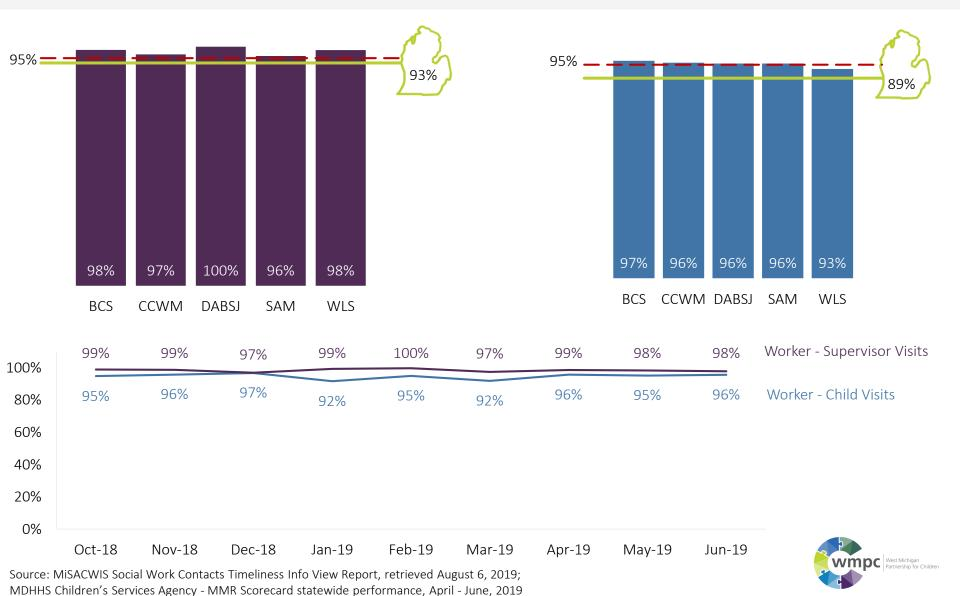


Worker - Supervisor Visits

Worker - Child Visits

At least 95% of supervisors shall meet at least monthly with each assigned case worker to review the status and progress of each case on the worker's caseload.

At least 95% of children will be visited by their assigned worker.



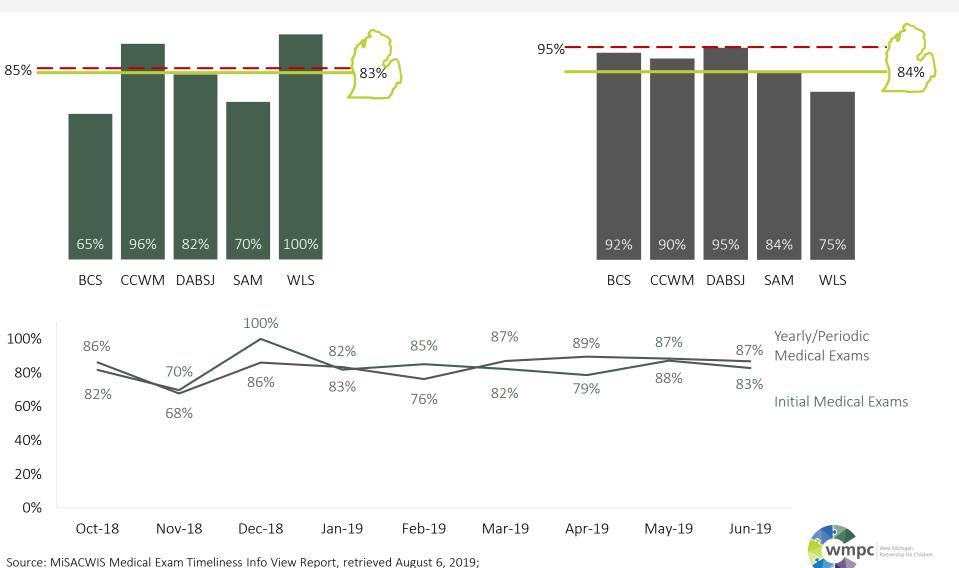
Initial Medical Exams

Yearly/Periodic Medical Exams

At least 85% of children will have an initial medical examination within 30 days of removal.

MDHHS Children's Services Agency - MMR Scorecard statewide performance, April - June, 2019

Following an initial medical examination, at least 95% of children shall receive periodic medical examinations and screenings according to the guidelines set forth by the American Academy of Pediatrics.

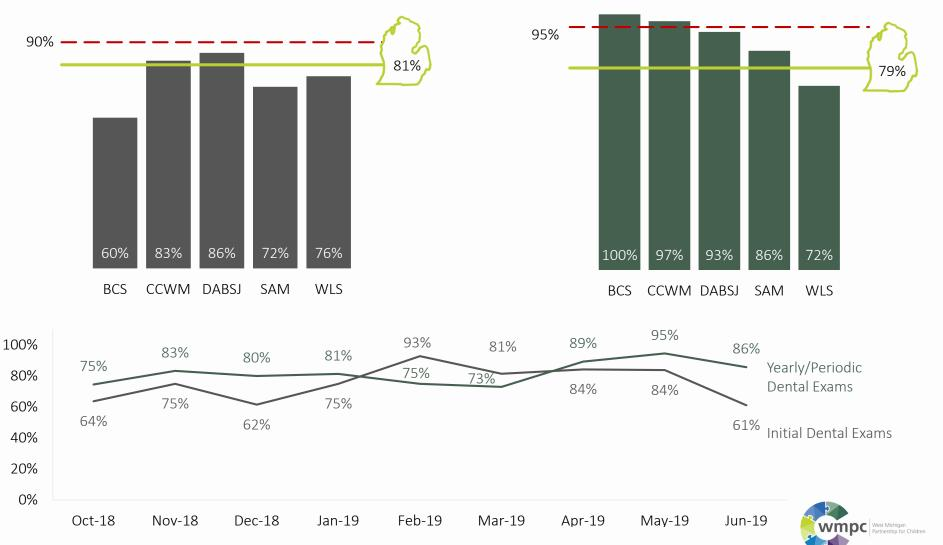


Initial Dental Exams

Yearly Dental Exams

At least 90% of children shall have an initial dental examination within 90 days of removal unless the child has had an exam within six months prior to placement or the child is less than four years of age.

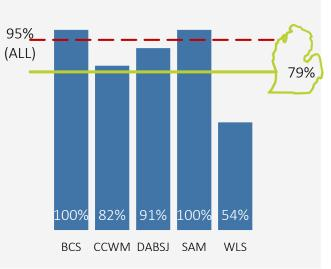
At least 95% of applicable children shall have a dental examination at least every 12 months.



Source: MiSACWIS Dental Exam Timeliness Info View Report, retrieved August 6, 2019; MDHHS Children's Services Agency - MMR Scorecard statewide performance, April - June, 2019

Initial Service Plans

At least 95% of children shall have an initial service plan completed within 30 days of entry into foster care and quarterly thereafter in accordance with the guidelines in FOM.



Updated Service Plans

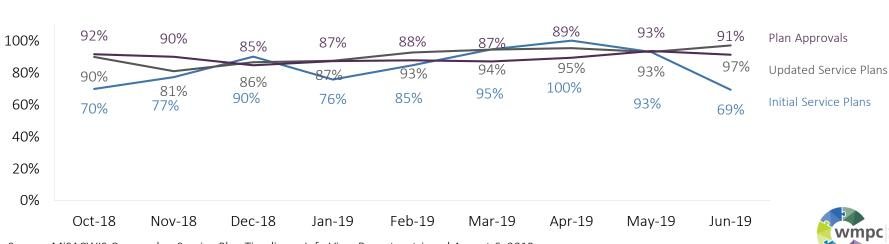
At least 95% of children shall have a service plan updated quarterly.



Plan Approvals

At least 95% of children shall have a case service plan approved within 14 days of case worker submission to the supervisor for review per FOM 722-09 policy.







Source: MiSACWIS Caseworker Service Plan Timeliness Info View Report, retrieved August 6, 2019; MDHHS Children's Services Agency - MMR Scorecard statewide performance, April - June, 2019

Performance Outcomes

State of Michigan

WMPC

Kent County

Permanency in 12 Months

Of children who enter care in a 12-month period, what percent discharged to permanency within 12 months of entering care? (Higher is better)

28.9%	28.4%	28.2%	26.8%	26.4%	27.7%	27.3%	26.5%
24. 9%	24.2%	23.2%	22.7%	21.7%	22.6%	21.3%	20. 6%
21.3%	20.8%	19.2%	18.3%	17.3%	18.2%	17.3%	17.0%

Permanency in 12-23 Months

National Standard: 43.6%

National Standard: 40.5%

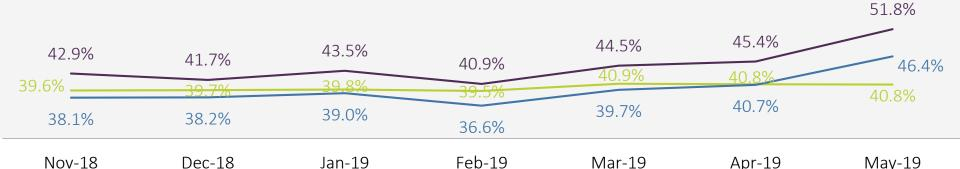
Of all children in care on the first day of a 12- month period who had been in care continuously between 12 and 23 months, what percent discharged to permanency within 12 months of the first day? (Higher is better)

54.0%	54.1%	51.4%	49.6%	49.2%	50.0%	49.4%	51.2%
52.0%	50.5%	49.4%	47.2%	45.9%	46.1%	46.4%	48.2%
44.9%	45.2%	45.6%	43.7%	44.3%	45.0%	44.9%	45.0%

Permanency in 24+ Months

National Standard: 30.3%

Of all children in care on the first day of a 12- month period, who had been in care continuously for 24 months or more, what percent discharged to permanency within 12 months of the first day? (Higher is better)



Performance Outcomes

State of Michigan WMPC Kent County

Maltreatment in Foster Care

National Standard: 8.5

Of all children in foster care during a 12-month period, what is the rate of victimization, per 100,000 days of care? (Lower is better)

10.72	10.86	10.76	10.5	10.27	10.65
11.1	10.8	9.7			10.7
9.93	9.61	8.98	8.4	8	9.87
		0.30	7.75	7.43	

Recurrence of Maltreatment

National Standard: 9.1%

Of all children who were victims of a substantiated or indicated maltreatment report during a 12- month period, what percent were victims of another substantiated or indicated maltreatment report within 12 months of the initial victimization? (Lower is better)

11.30%	11.30%	11.30%	11.30%	11.20%	11.20%
11.60%	11.40%	10.80%	10.90%	11.20%	10.80%
Oct-18	Nov-18	Dec-18	Jan-19	Feb-19	Mar-19

Performance Outcomes

State of Michigan

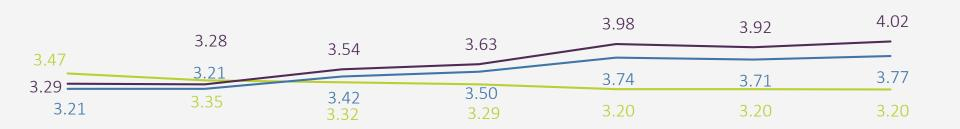
WMPC

Kent County

National Standard: 4.12

Placement Stability

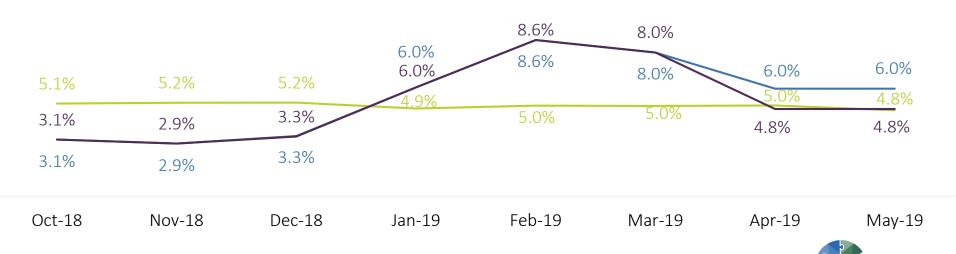
Of all children who enter care in a 12- month period, what is the rate of placement moves, per 1,000 days of foster care? (Lower is better)



Re-entry to Foster Care in 12 Months

National Standard: 8.3%

Of all children who enter care in a 12- month period, who discharged within 12 months to reunification, live with relative, or guardianship, what percent re-entered care within 12 months of their discharge? (Lower is better)



Adoption Dissolutions

There were no adoption dissolutions between October 1, 2018 – June 30, 2019.



Adoption Finalizations

